

## SERIES AP 90PA & AP 91PA

PNEUMATICALLY ACTUATED BULK GAS REGULATOR Source and Line Application



- Actuation control pressure isolated from process gas by two seals
- Single stage
- "Tied diaphragm" design with bellows sensing element
- Metal seal to atmosphere
- Flow rates up to 5,000 slpm (175 scfm) of Nitrogen
- 100 psig outlet achieved with 80 psig control pressure or less
- Actuator 'fail safe' normally closed (NC)
- Installation and operating instructions available at www.aptech-online.com in the Tech Briefs section

## **Operating Parameters**

1	
Source pressure AP 90PA	vacuum to 1700 psig (117 bar)
AP 91PA	vacuum to 800 psig (55 bar)
	,
Delivery pressure AP 90PA	10 to 100 psig (0.7 to 6.9 bar)
AP 91PA	10 to 150 psig (0.7 to 10.3 bar)*
Proof pressure	
AP 90 PA & AP 91PA	150% of operating pressures
Burst pressure	
AP 90 PA & AP 91PA	300% of operating pressures
Control pressure	150 psig (10 bar) maximum

<sup>\*</sup>Source pressure 250 psig (17 bar) maximum for outlet pressure above 100 psig (7 bar)

## **Other Parameters**

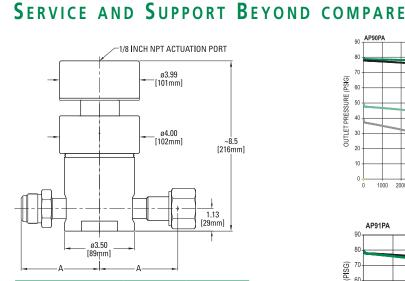
Inlet/outlet port connectors		1/2, 3/4 or 1 inch face seal or tube weld	
Control pressure port		1/8 inch NPT	
Flow coefficient (Cv) AP 90PA		3.0	
	(Cv) AP 91PA	4.0	
Internal volume		12 in <sup>3</sup> (197 cm <sup>3</sup> )	
Operating temperature		-40° to +160°F (-40° to +71°C)**	
Surface finish		15 μin Ra max / 10 μin. Ra avg.	
		(0.4/0.25 μm) standard; 10 μin (0.25 μm);	
		7 $\mu in$ (0.18 $\mu m);$ and 5 $\mu in$ (0.13 $\mu m)$ Ra max optional	
Inboard leakage		2 x 10-10 sccs He	
Outboard leakage		2 x 10 <sup>-9</sup> sccs He	
Leakage across the seat		4 x 10-8 sccs He	
Supply pressure effect			
AP 90PA		3.7 psig per 100 psig source pressure change	
AP 91PA		5.4 psig per 100 psig source pressure change	

<sup>\*\*</sup>VS option 14° to 194°F (-10° to + 90°C).

## **Materials**

Wetted Parts	Series AP 90PA & AP 91PA	
Body, nozzle	Stainless Steel 316L	
Seat	PCTFE (Polyimide optional)	
Bellows, poppet	Ni-Cr-Mo alloy / UNS N06022	
Bonnet seal	Stainless Steel 316	
Poppet spring	Ni-Co alloy / UNS R30003	
Finish	electropolished and passivated	

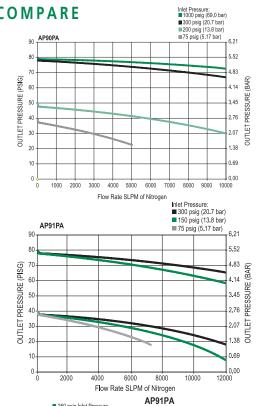
All specifications subject to change without notice.

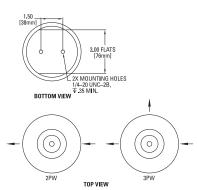


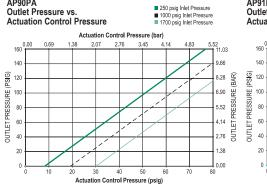
CONNECTION	Α		
	in [ $\pm$ .02]	mm	
FV8, MV8	3.11	79	
FV12, MV12	3.64	92.5	
FV16, MV16	3.92	99.6	

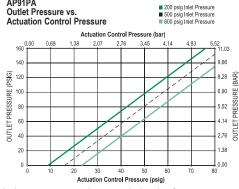
AP90PA

All dimensions are in inches. Metric dimensions (mm) are for reference only.









CAUTION: Product selection is the sole responsibility of the user, regardless of any recommendations or suggestions made by the factory. The user shall make selections based upon their own analysis and testing with regard to function, material compatibility and product ratings. ssure safe, trouble free performance.

Proper installation, operation and maintenance are also required to as			
Sample Order Number	AP 91PASM 2PW TW16 TW16		
AP 91PA   Series	AP 90PA = 10 – 100 psig (0.7 – 6.9 bar) AP 91PA = 10 – 150 psig (0.7 – 10.3 bar)		
SM   Material	S = Stainless steel / 15 Ra max SM = Stainless steel / 10 Ra max		
2PW   Ports	2PW = 2 ports 3PW = 3 ports		
AP Tech has product options and variations which are not			

documented in data sheets. If you have a model number that is not defined by the ordering information, please consult the factory or

your local representative.

TW16 TW16   Connections Inlet / Outlet	MV8 = TW8 = FV12 = MV12 = TW12 = FV16 = MV16 =	1/2 inch face seal female 1/2 inch face seal male 1/2 inch tube weld 3/4 inch face seal female 3/4 inch face seal male 3/4 inch tube weld 1 inch face seal female 1 inch face seal male
Delivery Gauge*		no gauge 30-0-100 psig/bar 30-0-160 psig/bar *Standard gauge port is 1/4 inch face seal male
Options	VS =	Polyimide seat